



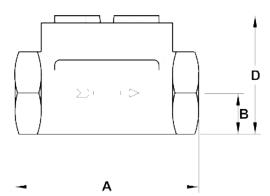
SINGLE WINDOW SIGHT GLASS SW12

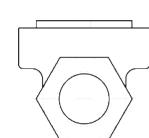
DESCRIPTION

For monitoring the right operation of a steam trap, in order to avoid leakages of live steam and, consequently, great energy losses, a sight glass is recommended to be installed downstream of the steam trap. The single window SW12 sight glasses have been designed for this particular application.

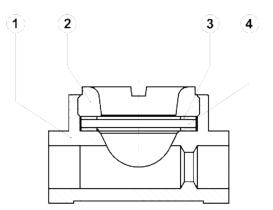
OPTIONS:	Mica shield discs for use with steam.				
USE:	Condensate pipes, downstream of the steam traps.				
AVAILABLE MODELS:	' SW12 – 5 mm thick glass.				
SIZES:	1/2" to 1".				
CONNECTIONS:	Female threaded ISO 7 Rp or NPT.				
INSTALLATION:	Horizontal or vertical installation. See IMI – Installation and maintenance				











LIMITING CONDITIONS				
PMO – Maximum operating pressure	12 bar			
TMO – Maximum operating temperature	150 °C			

instructions.

DIMENSIONS (mm)						
SIZE	Α	В	с	D	WEIGHT (kg)	
1/2"	80	16	62	52	0,6	
3/4"	88	19	62	57	0,9	
1"	88	23	62	60	0,85	

MATERIALS					
POS. Nº	DESIGNATION	MATERIAL			
1	Body	Brass EN12165 / CuZn39Pb2			
2	Glass nut	Brass EN12165 / CuZn39Pb2			
3	* Gasket	Stainless steel / Graphite			
4	* Window glass	Tempered borosilicate glass			

* Available spare parts.



We reserve the right to change the design and material of this product without notice.